## FOR SALE OF FOR LEASE Walmart >' ANCHORED RETAIL

EVERGREEN CROSSING WEST IN VANCOUVER, WASHINGTON



#### LOCATION

NE Fourth Plain Blvd & NE 143rd Ave

#### EVERGREEN CROSSING WEST

**LAND** 43.124 SF

**BUILDING** Up to 9,800 SF

#### FOR SALE or LEASE

Walmart 🔆 🌑 @FITNESS' 🗿

Please call for details

#### HIGHLIGHTS

- Pad site anchored by Walmart Supercenter
- Center co-tenants include MOD Pizza, Starbucks, Dutch Bros, Chase, Chipotle, Jiffy Lube and Pacific Dental Services

- Nearby retailers include Safeway, Dollar Tree, Burgerville, Taco Bell, 24 Hour Fitness and more
- Located in a high traffic retail area with surrounding residential

#### TRAFFIC COUNTS

NE Fourth Plain Rd - 30,573 ADT ('22) NE 147th Ave - 11,635 ADT ('22)

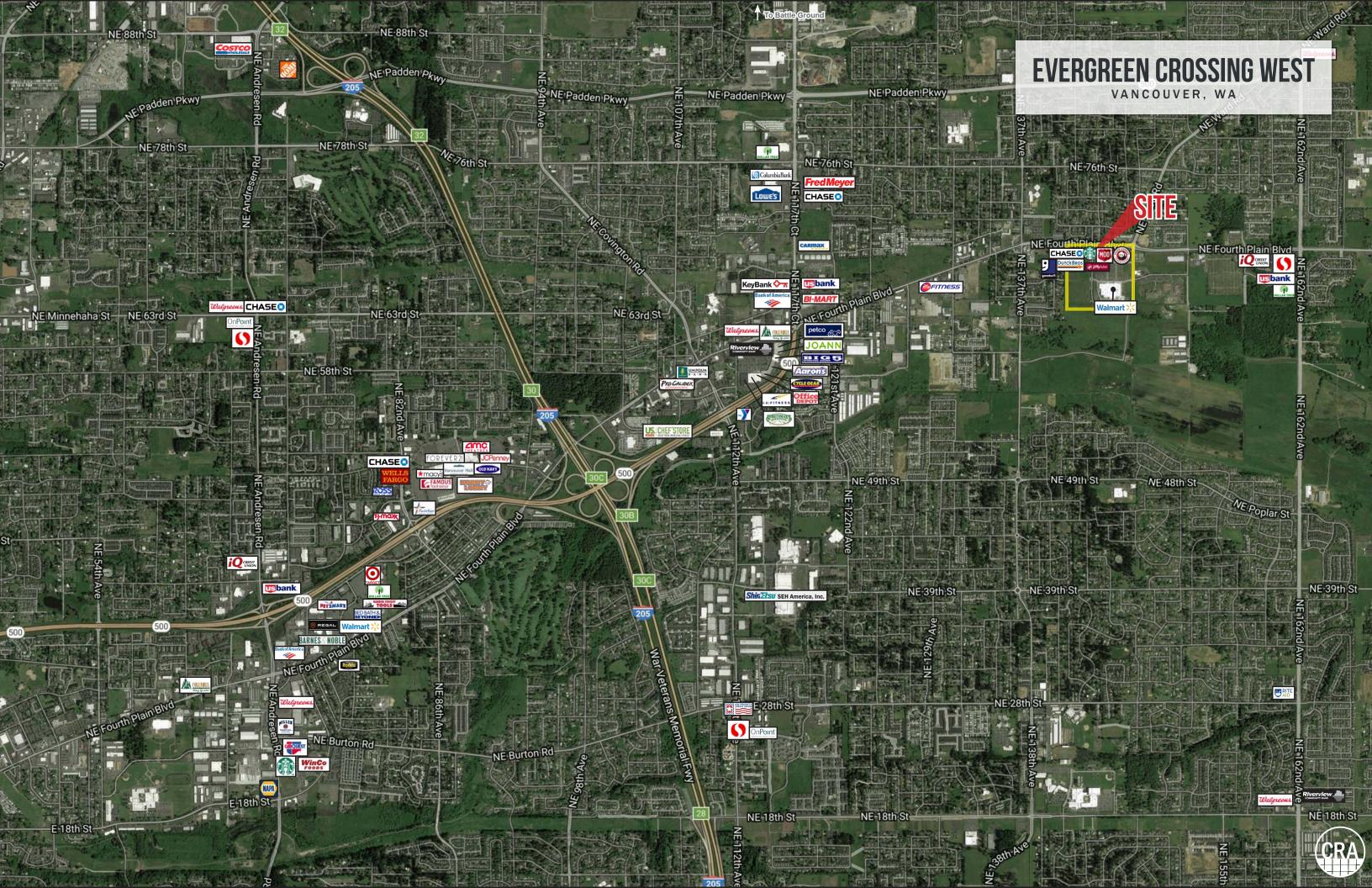
Dutch Bros



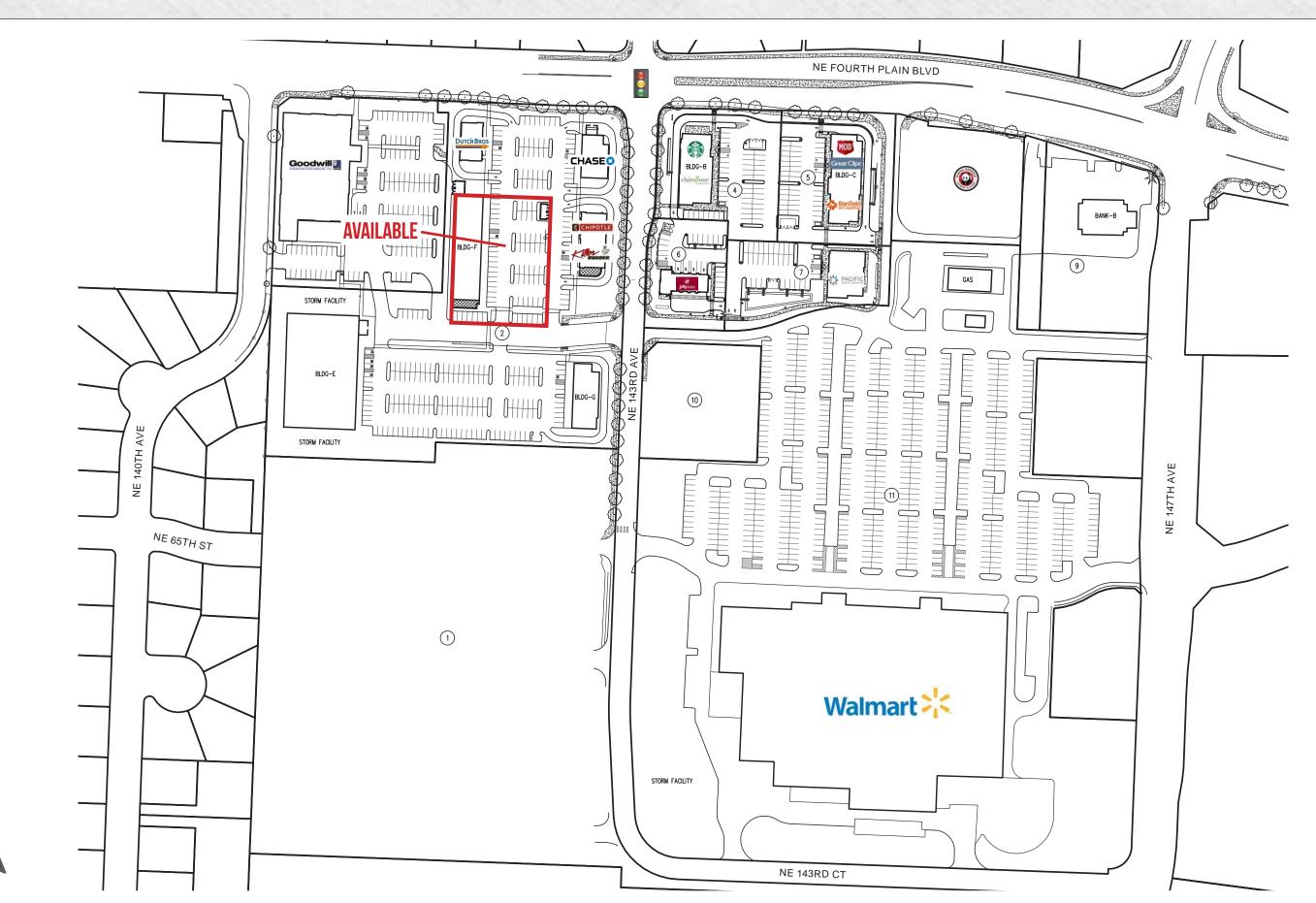
Jeff Olson 503.957.1452 | jeff@cra-nw.com Kelli Maks 503.680.3765 | kelli@cra-nw.com

MOD

503.274.0211 www.cra-nw.com



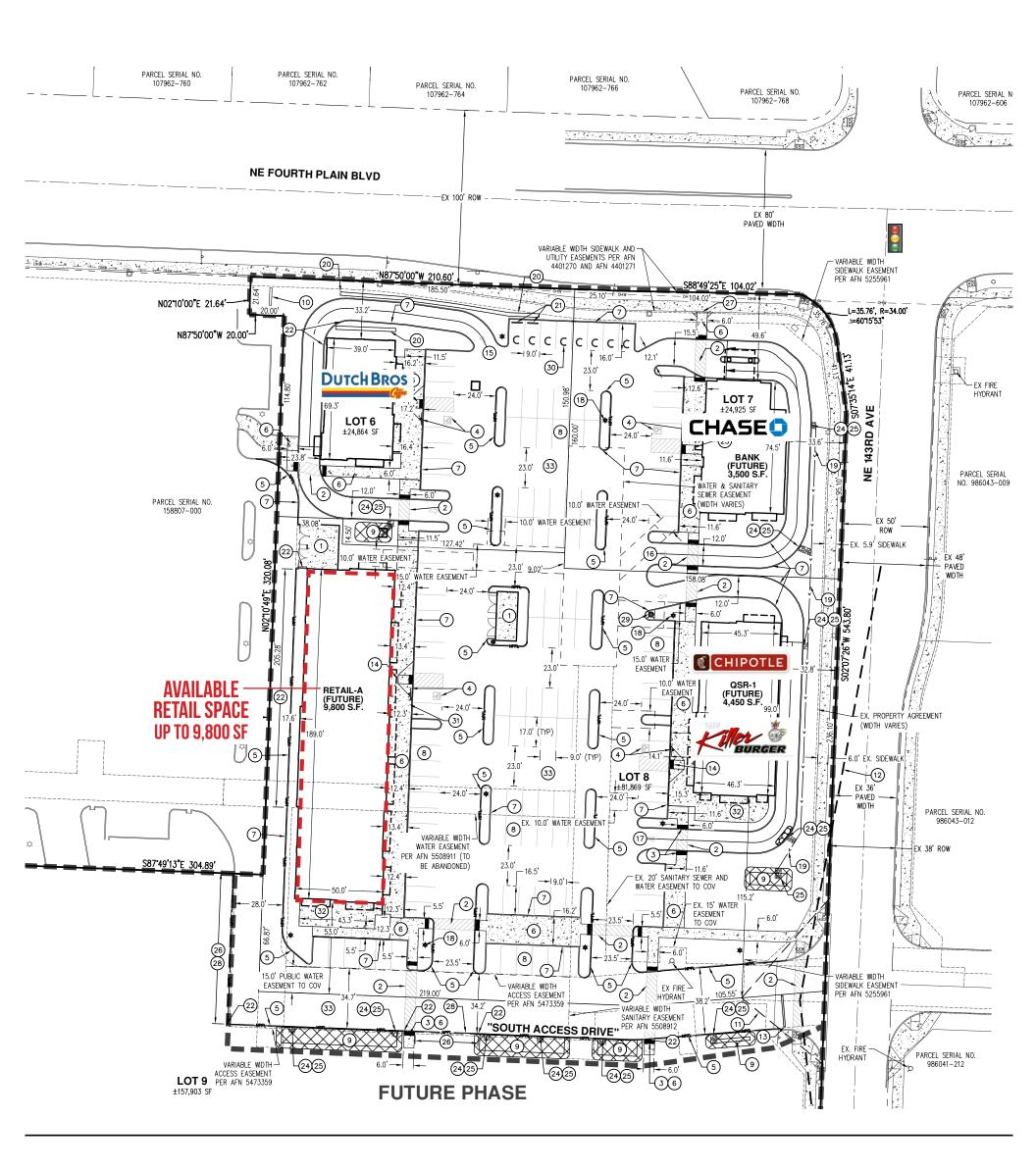
SITE PLAN



CRA

# EVERGREEN CROSSING WEST







### **EVERGREEN CROSSING WEST**

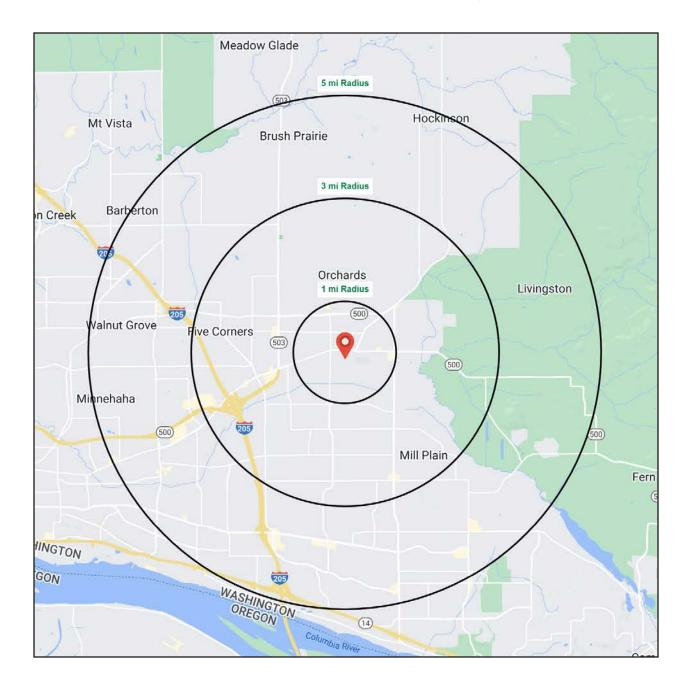
VANCOUVER, WA

D	EM	<b>O G</b>	RA	PH	IC	SU	MM	ARY

Source: Regis – SitesUSA (2023)	1 MILE	3 MILE	5 MILE	
Estimated Population 2023	12,867	105,322	226,327	
Projected Population 2028	13,445	111,033	239,190	
Average HH Income	\$107,675	\$113,162	\$112,568	
Median Home Value	\$374,467	\$417,434	\$432,656	
Median Age	33.9	34.8	36.5	
Total Employees	3,019	23,141	69,724	



4,339 Total Households 1 MILE RADIUS



#### **Summary Profile**

2010-2020 Census, 2023 Estimates with 2028 Projections Calculated using Weighted Block Centroid from Block Groups



Lat/Lon: 45.6716/-122.5255

14321 NE Fourth Plain Blvd	1 mi	3 mi	5 mi
Vancouver, WA 98682	radius	radius	radius
Population			
2023 Estimated Population	12,867	105,322	226,327
2028 Projected Population	13,445	111,033	239,190
2020 Census Population	12,519	101,928	219,120
2010 Census Population	11,228	82,422	181,836
Projected Annual Growth 2023 to 2028	0.9%	1.1%	1.1%
Historical Annual Growth 2010 to 2023	1.1%	2.1%	1.9%
2023 Median Age	33.9	34.8	36.5
Households			
2023 Estimated Households	4,339	37,165	85,044
2028 Projected Households	4,744	41,076	94,125
2020 Census Households	4,165	35,422	81,248
2010 Census Households	3,711	28,340	67,572
Projected Annual Growth 2023 to 2028	1.9%	2.1%	2.1%
Historical Annual Growth 2010 to 2023	1.3%	2.4%	2.0%
Race and Ethnicity			
2023 Estimated White	73.3%	74.6%	74.3%
2023 Estimated Black or African American	2.9%	3.3%	3.4%
2023 Estimated Asian or Pacific Islander	7.0%	7.8%	7.7%
2023 Estimated American Indian or Native Alaskan	0.9%	0.7%	0.8%
2023 Estimated Other Races	15.8%	13.5%	13.9%
2023 Estimated Hispanic	15.6%	13.0%	13.2%
Income			
2023 Estimated Average Household Income	\$107,675	\$113,162	\$112,568
2023 Estimated Median Household Income	\$83,113	\$90,373	\$89,077
2023 Estimated Per Capita Income	\$36,399	\$40,004	\$42,402
Education (Age 25+)			
2023 Estimated Elementary (Grade Level 0 to 8)	3.3%	2.9%	3.1%
2023 Estimated Some High School (Grade Level 9 to 11)	5.8%	4.9%	4.9%
2023 Estimated High School Graduate	29.0%	28.1%	26.4%
2023 Estimated Some College	28.2%	25.7%	25.5%
2023 Estimated Associates Degree Only	10.4%	11.2%	10.7%
2023 Estimated Bachelors Degree Only	15.8%	18.3%	19.6%
2023 Estimated Graduate Degree	7.5%	8.8%	9.9%
Business			
2023 Estimated Total Businesses	447	3,111	8,100
2023 Estimated Total Employees	3,019	23,141	69,724
2023 Estimated Employee Population per Business	6.8	7.4	8.6
2023 Estimated Residential Population per Business	28.8	33.9	27.9

©2023, Sites USA, Chandler, Arizona, 480-491-1112 Demographic Source: Applied Geographic Solutions 4/2023, TIGER Geography - RS1

This report was produced using data from private and government sources deemed to be reliable. The information herein is provided without representation or warranty.

For more information, please contact:

JEFF OLSON 503.957.1452 | jeff@cra-nw.com KELLI MAKS 503.680.3765 | kelli@cra-nw.com

KNOWLEDGE

RELATIONSHIPS

EXPERIENCE



♀ 15350 SW Sequoia Parkway, Suite 198 • Portland, Oregon 97224
www.cra-nw.com 
夕 503.274.0211

The information herein has been obtained from sources we deem reliable. We do not, however, guarantee its accuracy. All information should be verified prior to purchase/leasing. View the Real Estate Agency Pamphlet by visiting our website, <u>www.cra-nw.com/home/agency-disclosure.html</u>. CRA PRINTS WITH 30% POST-CONSUMER, RECYCLED-CONTENT MATERIAL.